



Clinical Symptoms and Characteristics of Hospitalized Patients with Profound Hyponatremia

Nicole Nigro, Bettina Winzeler, Isabelle Suter, Birsen Arici, Martina Bally, Claudine Blum, Philipp Schuetz, Christian Nickel, Roland Bingisser, Andreas Bock, Andreas Huber, Beat Müller, Mirjam Christ-Crain

Background & Aim

Background:

- Profound hyponatremia, defined as a serum sodium value below 125mmol/L is common and occurs in 2-3% of hospitalized patients.
- Hyponatremia is associated with substantial morbidity and mortality.
- Symptoms of profound hyponatremia vary among patients between non-specific symptoms such as nausea or malaise or acute life threatening brain oedema.

Aim of the study:

To prospectively assess patients characteristics, symptoms related to hypoantremia, aetiological causes and management in patients with profound hyponatremia admitted in two tertiary care centers in Switzerland

Patients & Methods

Setting:

- •Patients admitted to University Hospital of Basel and the Kantonsspital Aarau with a documented profound hyponatremia (Na+ <125mmol/L) were included in the study.
- •On admission all vital signs, Glasgow Coma Scale, actual symptoms, complete medical history including comorbidities, current medication and medication before hospitalisation were recorded in a standardised bed-side patients interview.
- •Patients were careful monitored during hospitalization and changes in laboratory values and concomitant comorbidities and mortality were recorded. Further a special attention was paid to the initial recorded symptoms and therapy management of hyponatremia.

Results

Table 1:Baseline Characteristics

Patients Characteristics	(N= 298)
Median [IQR] age, y	60 [71-81]
Female n (%)	195 (65%)
Median [IQR] laboratory variables	
Plasma sodium, mmol/L	120 [116-123]
FEurea, %	36.8 [29.6-46.9]
FEuric acid, %	10.6 [7.3-15.1]
Urine sodium, mmol/L	51 [29-80]
Urine osmolality, mmol/L	371 [277-484]
Median [IQR] vital signs	
Systolic blood pressure, mmHg	136 [118-154]
Diastolic blood pressure, mmHg	71 [62-81]
Heart beats/min	79 [68-90]
Temperature, °C	37.0 [36.5-37.5]
Final Differential Diagnoses, n (%)	
Primary Polydipsia	24 (8%)
Cortisol deficiency	4 (1%)
SIAD	106 (36%)
Diuretic-induced	72 (24%)
Hypervolemic Hyponatremia	33 (11%)
Hypervolemic Hyponatremia	59 (20%)
Volemic status, n (%)	
Hypovolemic	82 (28%)
Euvolemic	173 (58%)
Hypervolemic	43 (14%)
General information, n (%)	
Mortality	12 (4%)
ICU stay	103 (35%)

Table 2/ Figure 1: Symptoms in Patients with Profound Hyponatremia

Weakness	205 (69%)
Fatigue	175 (59%)
Nausea	130 (44%)
Sensation of thirst	112 (38%)
Disturbance of memory	107 (36%)
Disturbance of concentration	103 (35%)
Disturbed gait	92 (31%)
Vomiting	91 (30%)
Disorientation	90 (30%)
Headache	79 (27%)
Acute fall	60 (20%)
Recurrent falls	47 (16%)
Focal neurological deficits	17 (5%)
Acute epileptic seizures	16 (5%)
Fractures	11 (4%)

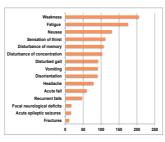


Table 3/ Figure 2: Medication prescribed prior hospitalization

Medication, n (%)	
Thiazid diuretics	130 (44%)
Angiotensin-converting-enzyme inhibitors	82 (35%)
Angiotensin-II-receptor blocker	67 (28%)
Loop diuretics	55 (18%)
Selective serotonin reuptake inhibitor (SSRI)	44 (15%)
Non steroidal anti-inflammatory drugs (NSAR)	41 (14%)
Potassium sparing diuretics	34 (11%)
Opioids	29 (10%)
Neuroleptics	27 (9%)
Other antidepressants	24 (8%)
Other antiepileptics	23 (8%)
Carbamazepin	13 (4%)
Tricyclic antidepressant	11 (4%)

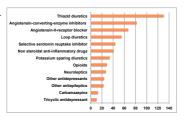
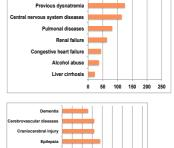



Table 4: Causes of death during hospitalization

Causes, n (%)	
Heart failure	4 (33%)
Septic shock	3 (25%)
Liver insufficiency	2 (17%)
Respiratory insufficiency	2 (17%)
Terminal renal failure	1 (8%)

Table 5/ Figure 3 and 4: Comorbidities in patients with profound hyponatremia

Comorbidities, n (%)	
Hypertension	199 (67%)
Previous dysnatremia	125 (42%)
CNS diseases	114 (38%)
 craniocerebral injury 	16 (5%)
- dementia	13 (4%)
 epilepsia 	19 (6%)
 psychiatric diseases 	37 (12%)
 cerebrovascular diseases 	16 (5%)
- other	32 (11%)
Pulmonal diseases	82 (28%)
Renal failure	64 (21%)
Congestive heart failure	44 (15%)
Alcohol abuse	37 (12%)
Liver cirrhosis	23 (8%)





Summary & Conclusion

Profound hyponatremia is accompanied by a wide spectrum of different symptoms. Most patients suffered from moderate symptoms reflecting rather chronic hyponatremia with brain cell adaptation. Patients presenting with a profound hyponatremia had several comorbidities and prior medications.